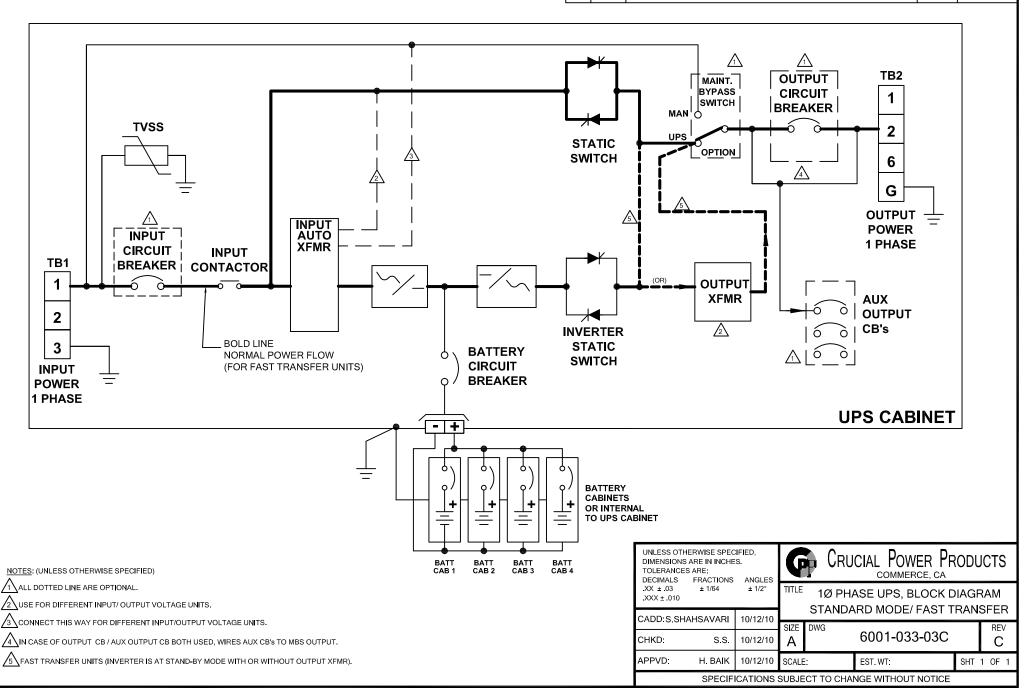
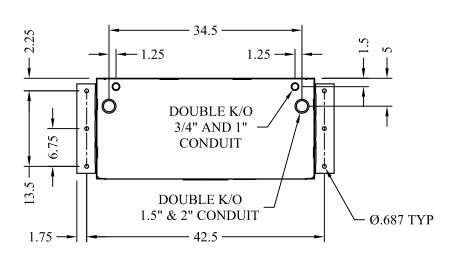
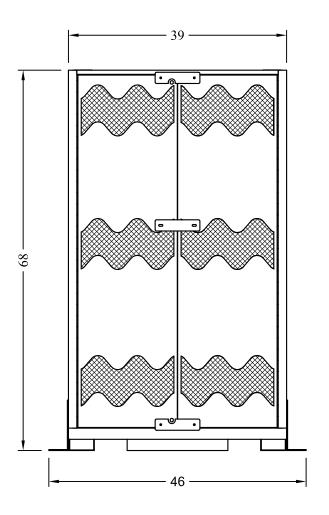
CRUCIAL POWER PROPRIETARY CONFIDENTIAL INFORMATION

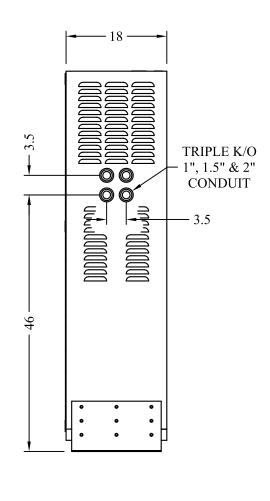
	REVISION					
REV	ECO	DATE	APPROVED			
Α	8323	NEW RELEASE	01/07/07	H.BAIK		
В	B 9550 REVISED FOR INTERNAL BATTERY		7/12/11	H.BAIK		
С	9835	REVISED	8/10/12	H.BAIK		





OSHPD CERTIFIED INVERTER WITH 90 MIN BACKUP





STD VRLA BATTERY

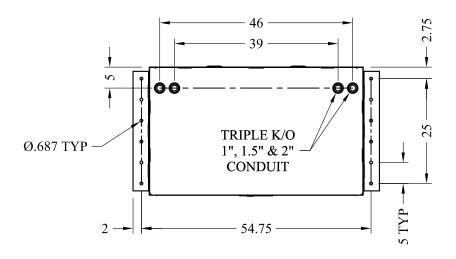
NOTES:

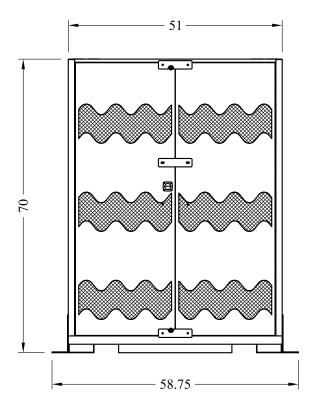
1) DEPENDING ON THE BATTERY TYPE, 7.5 KW CAN BE IN EITHER 39" OR 51" WIDE CABINET.

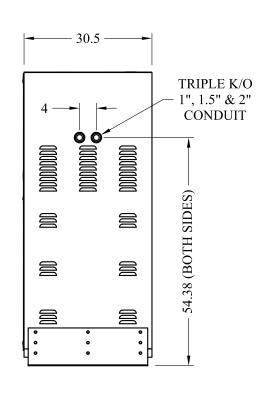
	Crucia	L Pow	er Proi	DUCTS			
WAVE RIDER 1 3 KW THRU 8 KW							
DRAWN:	SHERRI	7/26/18	410 CX	110 CV TD A			
APPVD:	HENRY	7/26/18	410-SV-TD-A		Α		

SUBJECT TO CHANGE WITHOUT NOTICE

OSHPD CERTIFIED INVERTER WITH 90 MIN BACKUP







STD VRLA BATTERY

NOTES:

1) DEPENDING ON THE BATTERY TYPE, 7.5 KW CAN BE IN EITHER 39" OR 51" WIDE CABINET.

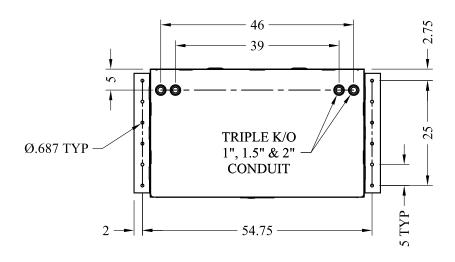
Crucial Power Products	
WAVE RIDER 1 7.5KW, 10KW THRU 17KW	
DRAWN: SHERRI 7/26/18 410-SV-TD-F	REV

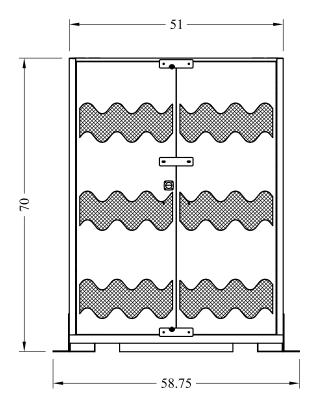
HENRY 7/26/18

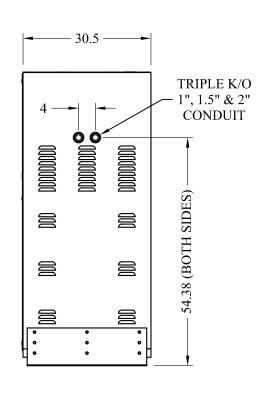
APPVD:

SUBJECT TO CHANGE WITHOUT NOTICE

OSHPD CERTIFIED INVERTER WITH 90 MIN BACKUP





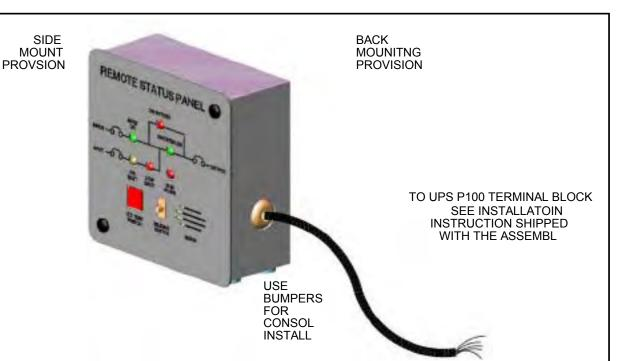


NOTES:


- 1) 7.5KW CAN BE IN 39" OR 51" WIDE CABINET DEPENDING ON THE BATTERY TYPE.
- 2) 14KW THRU 17KW HAS 2 CABINETS, INVERTER CABINET & BATTERY CABINET.

OPTIONAL LONG LIFE BATTERY

Crucial Power Products							
WAVE RIDER 1 2.1KW THRU 17KW							
DRAWN:	SHERRI	9/11/19	410-SV-TD-C	REV			
APPVD:	HENRY	9/11/19	410-3V-1D-C	A			



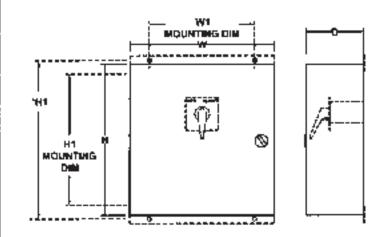
Remote Status Panel displays the following:				
NPUT OK:	Input power is within acceptable range			
INVERTER ON:	Inverter is on.			
ON BYPASS:	Unit is on bypass mode.			
ON BATT:	Unit is running from Battery.			
LOW BATT:	Battery voltage is at low voltage before shutdown.			
SUM ALARM:	Unit is on critical alarm such as: Over temperature, DC OV/UV.			
HORN:	Audible warning for alarm condition.			
SILENCE SWITCH:	Silences the audible warning.			
LED TEST:	Tests the LED's by push in.			



•	5	HERR PELEVANI.

IPING 1 444

SINGLE PHASE MAKE BEFORE BREAK EXTERNAL WRAP AROUND BY-PASS SWITCH



PART NO.	AMP	ENCLOSURE SIZE "INCH"				
		W	Н	D	W1	Н1
3000-044	55 AMP	14	16	8	*12	118.75
3000-045	110 AMP	14	16	10	*12	*16.75

ENCLOSURE DIM'S

1) SYNTCH CONTACTS ARE SINGLE PHASE L-HEUTRAL "MAKE BEFORE-BREAK".
2) CONTACTS MARKED "UPS" ARE CLOSED IN THE "UPS" POSITION.
3) CONTACTS MARKED "MAINT" ARE CLOSED IN THE "MAINT" POSITION.

ANY BUILT IN SECONDARY DISTRIBUTION CIRCUIT GREAKERS IN UPS.

4) WRAP AROUND BY PASS SWITCH SHOULD BE USED WITH SAME MPUT YOUTPUT YOUTAGE.
5) WRAP AROUND BY PASS SWITCH CAN ONLY BE USED WITHOUT

CRAMMOS:

1. PRODUCTS

SANGLE PHASE (SELECTION CHAPT)

EXTERNAL WRAP AROUND

BY PASS PANEL, 550AP-110APP

B BOD1-032-31 PM

CASS BASIC SANGLEMENT SANGLEMENT PM

B BOD1-032-31 PM

